

AZ-103^{Q&As}

Microsoft Azure Administrator

Pass Microsoft AZ-103 Exam with 100% Guarantee

Free Download Real Questions & Answers PDF and VCE file from:

https://www.certbus.com/az-103.html

100% Passing Guarantee 100% Money Back Assurance

Following Questions and Answers are all new published by Microsoft
Official Exam Center

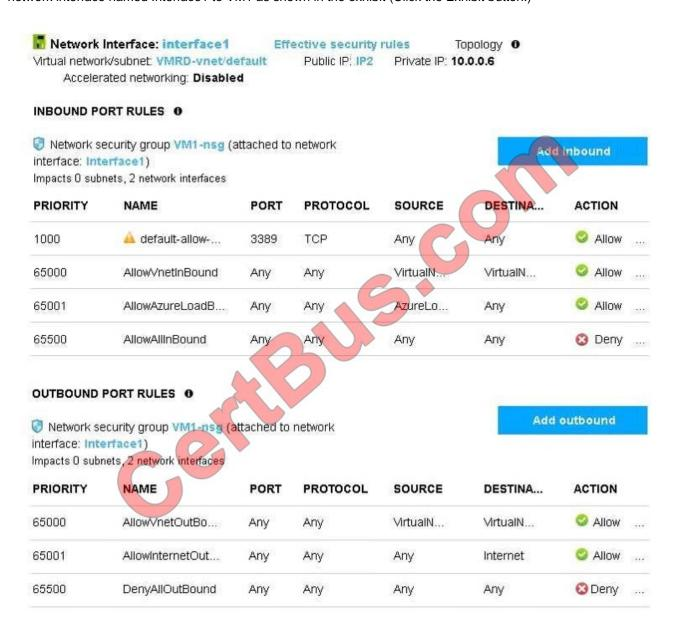
- Instant Download After Purchase
- 100% Money Back Guarantee
- 365 Days Free Update
- 800,000+ Satisfied Customers



QUESTION 1

You have an Azure subscription named Subscription1. Subscription1 contains a virtual machine named VM1.

You have a computer named Computer1 that runs Windows 10. Computer1 is connected to the Internet. You add a network interface named Interface1 to VM1 as shown in the exhibit (Click the Exhibit button.)



From Computer1, you attempt to connect to VM1 by using Remote Desktop, but the connection fails.

You need to establish a Remote Desktop connection to VM1.

What should you do first?

A. Start VM1.

CERTBUS CERTBUS

https://www.certbus.com/az-103.html

2021 Latest certbus AZ-103 PDF and VCE dumps Download

- B. Attach a network interface.
- C. Delete the DenyAllOutBound outbound port rule.
- D. Delete the DenyAllInBound inbound port rule.

Correct Answer: A

Incorrect Answers:

- B: The network interface has already been added to VM.
- C: The Outbound rules are fine.
- D: The inbound rules are fine. Port 3389 is used for Remote Desktop.

Note: Rules are processed in priority order, with lower numbers processed before higher numbers, because lower numbers have higher priority. Once traffic matches a rule, processing stops. As a result, any rules that exist with lower priorities (higher numbers) that have the same attributes as rules with higher priorities are not processed.

References: https://docs.microsoft.com/en-us/azure/virtual-network/security-overview

QUESTION 2

Your network contains an Active Directory domain named contoso.com that is synced to an Azure Active Directory (Azure AD) tenant named contoso.onmicrosoft.com. The tenant contains only default domain names. The domain contains the users shown in the following table.

| Name | Distinguished name | | | |
|-------|------------------------------|--|--|--|
| User1 | CN=User1, DC=Contoso, DC=com | | | |
| User2 | CN=User2, DC=Contoso, DC=com | | | |
| User3 | CN=User3, DC=Contoso, DC=com | | | |

The users have value sets for their user account as shown in the following table.

| Name | Telephone number | Home phone | Mobile phone |
|-------|------------------|--------------|--------------|
| User1 | 222-555-1234 | 222-555-1235 | 222-555-2222 |
| User2 | null | null | null |
| User3 | 222-555-1234 | 222-555-1236 | 222-555-2223 |

You plan to enable Azure Multi-Factor Authentication (MFA) by using the following bulk update file named File1.

For each of the following statements, select Yes if the statement is true. Otherwise, select No.

NOTE: Each correct selection is worth one point.

Hot Area:

Answer Area

| Statements | Yes | No |
|--|-----|----|
| To successfully enable Azure MFA for User1, you must change the second line of File1 to:User1@contoso.com, Enabled | 0 | 0 |
| To successfully enable Azure MFA for User2, you must add a mobile phone number to the user account of User2. | 0 | 0 |
| To successfully enable Azure MFA for User3, you must change the fourth line of File1to:User3@contoso.onmicrosoft.com Enabled | 0 | 0 |
| Correct Answer: | | |
| Answer Area | | |
| Statements | Yes | No |
| To successfully enable Azure MFA for User1, you must change the second line of File1 to:User1@contoso.com, Enabled | 0 | 0 |
| To successfully enable Azure MFA for User2, you must add a mobile phone number to the user account of User2. | 0 | 0 |
| To successfully enable Azure MFA for User3, you must change the fourth line of File1to:User3@contoso.onmicrosoft.com Enabled | 0 | 0 |
| Box 1: Yes | | |
| Box 2: Yes | | |
| Phone number is required for MFA. | | |
| Box 3: No | | |
| Phone number for User3 is already available. | | |
| Reference: | | |



https://docs.microsoft.com/en-us/office365/admin/security-and-compliance/set-up-multi-factor-authentication

QUESTION 3

You have an Azure Active Directory (Azure AD) tenant.

You have an existing Azure AD conditional access policy named Policy1. Policy1 enforces the use of Azure AD-joined devices when members of the Global Administrators group authenticate to Azure AD from untrusted locations.

You need to ensure that members of the Global Administrators group will also be forced to use multi-factor authentication when authenticating from untrusted locations.

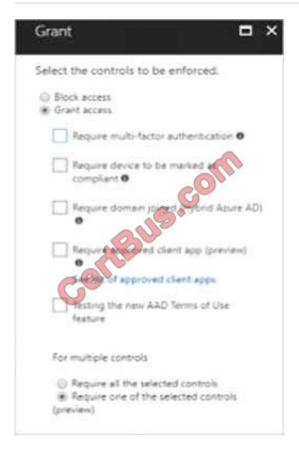
What should you do?

- A. From the multi-factor authentication page, modify the service settings.
- B. From the multi-factor authentication page, modify the user settings.
- C. From the Azure portal, modify grant control of Policy1.
- D. From the Azure portal, modify session control of Policy1.

Correct Answer: C

There are two types of controls: Grant controls - To gate access Session controls - To restrict access to a session Grant controls oversee whether a user can complete authentication and reach the resource that they\\'re attempting to sign-in to. If you have multiple controls selected, you can configure whether all of them are required when your policy is processed. The current implementation of Azure Active Directory enables you to set the following grant control requirements:

2021 Latest certbus AZ-103 PDF and VCE dumps Download



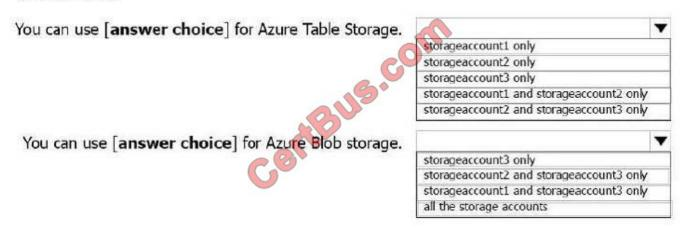
References: https://blog.lumen21.com/2017/12/15/conditional-access-in-azure-active-directory/

QUESTION 4

Use the drop-down menus to select the answer choice that completes each statement based on the information presented in the graphic. NOTE: Each correct selection is worth one point.

Hot Area:

Answer Area



Correct Answer:

Answer Area

You can use [answer choice] for Azure Table Storage.

Storageaccount1 only
storageaccount3 only
storageaccount2 and storageaccount3 only
storageaccount2 and storageaccount3 only
storageaccount3 only
storageaccount3 only
storageaccount3 only
storageaccount3 only
storageaccount3 only
storageaccount1 and storageaccount3 only
storageaccount1 and storageaccount3 only
storageaccount1 and storageaccount3 only
all the storage accounts

Box 1: storageaccount1 and storageaccount2 only

Box 2: All the storage accounts

Note: The three different storage account options are: General-purpose v2 (GPv2) accounts, General-purpose v1 (GPv1) accounts, and Blob storage accounts.

General-purpose v2 (GPv2) accounts are storage accounts that support all of the latest features for blobs, files, queues, and tables.

Blob storage accounts support all the same block blob features as GPv2, but are limited to supporting only block blobs.

General-purpose v1 (GPv1) accounts provide access to all Azure Storage services, but may not have the latest features or the lowest per gigabyte pricing.

References: https://docs.microsoft.com/en-us/azure/storage/common/storage-account-options

QUESTION 5

HOTSPOT

You have an Azure subscription that contains the public load balancers shown in the following table.

| Name | <i>≫</i> SKU | |
|------|--------------|--|
| LB1 | Basic | |
| LB2 | Standard | |

You plan to create six virtual machines and to load balancer requests to the virtual machines. Each load balancer will load balance three virtual machines.

You need to create the virtual machines for the planned solution.

How should you create the virtual machines? To answer, select the appropriate options in the answer area.



2021 Latest certbus AZ-103 PDF and VCE dumps Download

NOTE: Each correct selection is worth one point.

Hot Area:

Answer Area

The virtual machines that will be load balanced by using LB1 must:

be connected to the same virtual network.

be created in the same availability set or virtual machine scale set. run the same operating system.

The virtual machines that will be load balanced by using LB2 must:

be connected to the same virtual network.

be connected to the same virtual network.

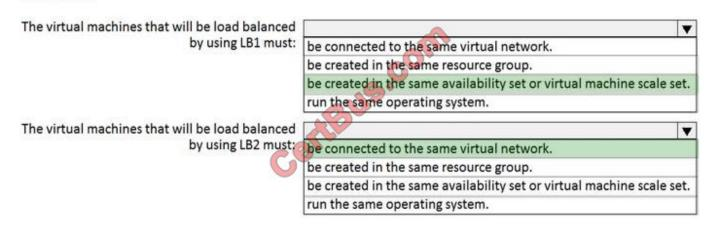
be created in the same resource group.

be created in the same resource group.

be created in the same availability set or virtual machine scale set. run the same operating system.

Correct Answer:

Answer Area



Box 1: be created in the same availability set or virtual machine scale set.

The Basic tier is quite restrictive. A load balancer is restricted to a single availability set, virtual machine scale set, or a single machine.

Box 2: be connected to the same virtual network

The Standard tier can span any virtual machine in a single virtual network, including blends of scale sets, availability sets, and machines.

References:

https://www.petri.com/comparing-basic-standard-azure-load-balancers

QUESTION 6

Note: This question is part of a series of questions that present the same scenario. Each question in the series contains



2021 Latest certbus AZ-103 PDF and VCE dumps Download

a unique solution that might meet the stated goals. Some question sets might have more than one correct solution, while

others might not have a correct solution.

After you answer a question in this section, you will NOT be able to return to it As a result, these questions will not appear in the review screen.

You have an Azure Active Directory (Azure AD) tenant named Adatum and an Azure Subscript contains a resource group named Dev.

d Subscription1. Adatum contains a group named Developers. Subscription! You need to provide the Developers group with the ability to create Azure logic apps in the; Dev, resource group.

Solution: On Dev, you assign the Logic App Contributor role to the Developers group.

Does this meet the goal?

A. Yes

B. No

Correct Answer: A

The Logic App Contributor role lets you manage logic app, but not access to them. It provides access to view, edit, and update a logic app.

References: https://docs.microsoft.com/en-us/azure/role-based-access-control/built-in-roles https://docs.microsoft.com/en-us/azure/logic-apps/logic-apps-securing-a-logic-app

QUESTION 7

SIMULATION

Please wait while the virtual machine loads. Once loaded, you may proceed to the lab section. This may take a few minutes, and the wait time will not be deducted from your overall test time.

When the Next button is available, click it to access the lab section. In this section, you will perform a set of tasks in a live environment. While most functionality will be available to you as it would be in a live environment, some functionality

(e.g, copy and paste, ability to navigate to external websites) will not be possible by design.

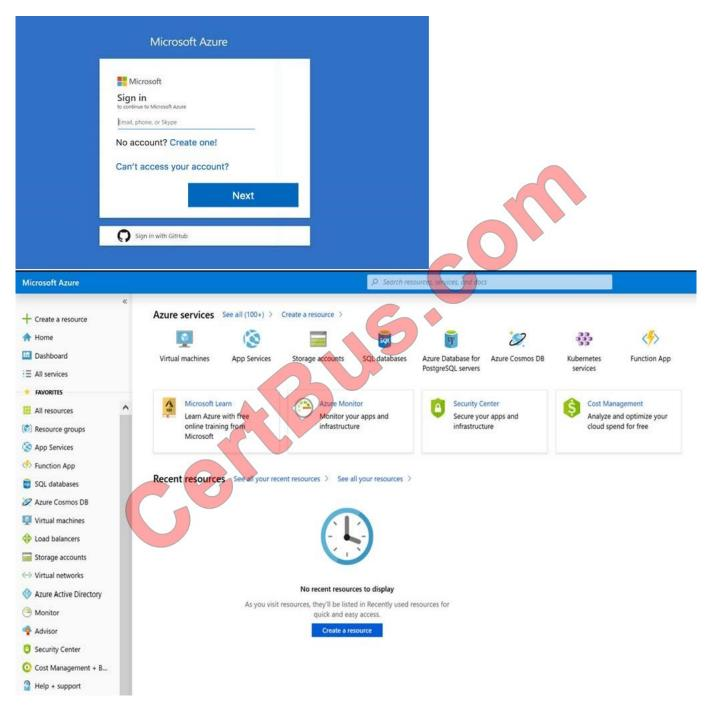
Scoring is based on the outcome of performing the tasks stated in the lab. In other words, it doesn\\'t matter how you accomplish the task, if you successfully perform it, you will earn credit for that task.

Labs are not timed separately, and this exam may have more than one lab that you must complete. You can use as much time as you would like to complete each lab. But, you should manage your time appropriately to ensure that you are

able to complete the lab(s) and all other sections of the exam in the time provided.

Please note that once you submit your work by clicking the Next button within a lab, you will NOT be able to return to the lab.

You may now click next to proceed to the lab.



Task 3

You need to deploy two Azure virtual machines named VM1003a and VM1003b based on an Ubuntu Server image. The deployment must meet the following requirements:

Provide a Service Level Agreement (SLA) of 99.95 percent availability.

Use managed disks.

What should you do from the Azure portal?



2021 Latest certbus AZ-103 PDF and VCE dumps Download

A. See solution below.

Correct Answer: A

- Step 1: Open the Azure portal.
- Step 2: On the left menu, select All resources. You can sort the resources by Type to easily find your images.
- Step 3: Select the image you want to use from the list. The image Overview page opens.
- Step 4: Select Create VM from the menu.
- Step 5: Enter the virtual machine information.

Select VM1003a as the name for the first Virtual machine.

The user name and password entered here will be used to log in to the virtual machine. When complete, select OK. You can create the new VM in an existing resource group, or choose Create new to create a new resource group to store the

VM.

- Step 6: Select a size for the VM. To see more sizes, select View all or change the Supported disk type filter.
- Step 7: Under Settings, make changes as necessary and select OK.
- Step 8: On the summary page, you should see your image name listed as a Private image. Select Ok to start the virtual machine deployment.

Repeat the procedure for the second VM and name it VM1003b.

References:

https://docs.microsoft.com/en-us/azure/virtual-machines/windows/create-vm-generalized-managed

QUESTION 8

You have an Azure Active Directory (Azure AD) tenant that contains three global administrators named Admin1, Admin2, and Admin3.

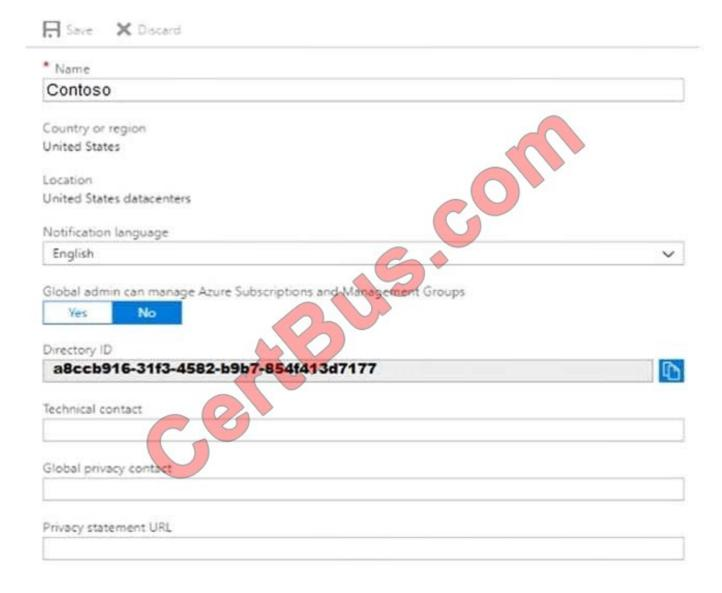
The tenant is associated to an Azure subscription. Access control for the subscription is configured as shown in the Access control exhibit. (Click the Exhibit tab.)



2021 Latest certbus AZ-103 PDF and VCE dumps Download



You sign in to the Azure portal as Admin1 and configure the tenant as shown in the Tenant exhibit. (Click the Exhibit tab.)



For each of the following statements, select Yes if the statement is true. Otherwise, select No. NOTE: Each correct

selection is worth one point.

Hot Area:

| Yes | No |
|-----|----|
| O | O |
| 0 | 0 |
| 0 | 0 |
| | |
| Yes | No |
| O | O |
| 0 | 0 |
| | |
| | 0 |

QUESTION 9

You have an Azure policy as shown in the following exhibit.

2021 Latest certbus AZ-103 PDF and VCE dumps Download

SCOPE Scope (Learn more about setting the scope) Subscription 1 Exclusions Subscription 1/ContosoRG1 BASICS Policy definition Not allowed resource types Assignment name 0 Not allowed resource types Assignment ID /subscriptions/3eb8d0b6-ce3b-4ce0a631-9f5321bedabb/providers/Microsoft Authorization/policyAssignments/0e6fb866b854f54accae2a9 Description Assigned by: admin1@contoso.com PARAMETERS *Not allowed resource types • Microsoft.Sql/servers

Which of the following statements are true?

- A. You can create Azure SQL servers in ContosoRG1.
- B. You are prevented from creating Azure SQL servers anywhere in Subscription 1.
- C. You are prevented from creating Azure SQL Servers in ContosoRG1 only.
- D. You can create Azure SQL servers in any resource group within Subscription 1.

Correct Answer: A

You are prevented from creating Azure SQL servers anywhere in Subscription 1 with the exception of ContosoRG1

QUESTION 10



2021 Latest certbus AZ-103 PDF and VCE dumps Download

After you answer a question in this section, you will NOT be able to return to it. As a result, these questions will not appear in the review screen.

You have an Azure Active Directory (Azure AD) tenant named Adatum and an Azure Subscription named Subscription1. Adatum contains a group named Developers. Subscription1 contains a resource group named Dev.

You need to provide the Developers group with the ability to create Azure logic apps in the Dev resource group.

Solution: On Dev, you assign the Contributor role to the Developers group.

Does this meet the goal?

A. Yes

B. No

Correct Answer: A

The Contributor role can manage all resources (and add resources) in a Resource Group.

QUESTION 11

You are creating an Azure load balancer.

You need to add an IPv6 load balancing rule to the load balancer.

How should you complete the Azure PowerShell script? To answer, select the appropriate options in the answer are

Hot Area:



Correct Answer:



2021 Latest certbus AZ-103 PDF and VCE dumps Download



QUESTION 12

You have an Azure Service Bus.

You create a queue named Queue1. Queue1 is configured as shown in the following exhibit.



Use the drop-down menus to select the answer choice that completes each statement based on the information presented in the graphic. NOTE: Each correct selection is worth one point.



2021 Latest certbus AZ-103 PDF and VCE dumps Download

Hot Area:

If a message that has a TTL of four hours is written to Queue1

and is never read, the message will be

deleted after two hours deleted after four hours deleted after two hours and five minutes retained until manually deleted

If a message that has a TTL of two hours is written to Queue1, and then read after one hour, the message will be

deleted immediately deleted in five minutes deleted in one hour retained until manually deleted

Correct Answer:

If a message that has a TTL of four hours is written to Queue1

and is never read, the message will be

deleted after two hours deleted after four hours deleted after two hours and five minutes retained until manually deleted

If a message that has a TTL of two hours is written to Queue1, and then read after one hour, the message will be

deleted immediately deleted in five minutes deleted in one hour retained until manually deleted

Latest AZ-103 Dumps

AZ-103 PDF Dumps

AZ-103 VCE Dumps



To Read the Whole Q&As, please purchase the Complete Version from Our website.

Try our product!

100% Guaranteed Success

100% Money Back Guarantee

365 Days Free Update

Instant Download After Purchase

24x7 Customer Support

Average 99.9% Success Rate

More than 800,000 Satisfied Customers Worldwide

Multi-Platform capabilities - Windows, Mac, Android, iPhone, iPod, iPad, Kindle

We provide exam PDF and VCE of Cisco, Microsoft, IBM, CompTIA, Oracle and other IT Certifications. You can view Vendor list of All Certification Exams offered:

https://www.certbus.com/allproducts

Need Help

Please provide as much detail as possible so we can best assist you. To update a previously submitted ticket:





Any charges made through this site will appear as Global Simulators Limited.

All trademarks are the property of their respective owners.

Copyright © certbus, All Rights Reserved.